HOW TO EAT TO 80% FULL (AND WHY IT MATTERS)

If there's one thing that supports weight loss, this is it. Learn why eating to a fullness level of about 80% is such a ninja move—plus 8 steps to making it a habit.

WHY EAT THIS WAY?

Leads to gradual, sustainable fat loss

Improves appetite regulation due to slower, mindful eating

Minimizes dependence on external "rules" like calorie targets or diet plans

Increases body awareness, helping you better regulate stress and emotions



Can help you enjoy food and eating even more

Builds your tolerance for slight discomfort

8 STEPS TO EATING TO 80% FULL



START WITH A SLIGHTLY SMALLER PORTION.

You probably have a sense of how much you normally eat. So, try plating 80% of that.



TIPS:

Plating your meal on a smaller dish makes it easier to moderate portions.

Prioritize veggies and protein, which help you feel satisfied and curb hunger.

If you're eating out, try ordering a smaller size than normal.










TUNE INTO HOW YOUR BODY FEELS.

Learning what 80% full feels like will require paying close attention to your body throughout the meal. So before you take your first bite, make note of your baseline.



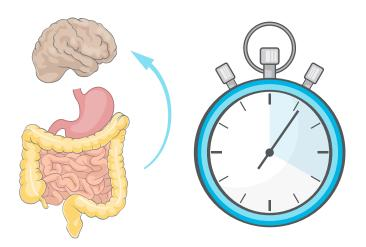
Now, focus on vour abdomen.

Scan your attention over the length of your body, toes to head.

Notice how it feels.

EAT SLOWLY.

It takes time for your gastrointestinal tract to signal to your brain that you've eaten enough.




Slowing down helps ensure that you don't miss the most up-to-date information from your body.

To practice slow eating, try our Eating Slowly Meal Journal: https://www.precisionnutrition.com/eating-slowly-meal-journal



Take a bite. Chew and swallow. Stop. Take a breath. How do you feel? Pause to notice.



"Got the edge of my hunger taken off, but just barely."

"I've got a bit of fuel in the tank now, but don't feel super satisfied."

not want to move around a whole lot right now."



WHEN YOU FEEL LIKE YOU'RE ABOUT 80% FULL, STOP EATING.

Getting to exactly 80% isn't important. Just estimate.

WHEN YOU'VE REACHED 80% FULLNESS, YOU CAN:



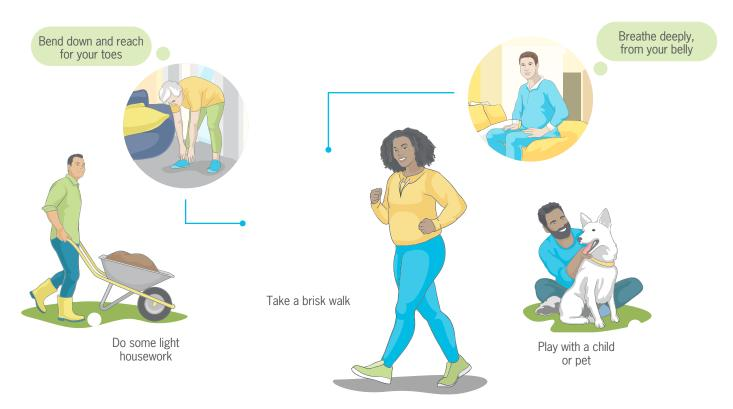
Put away any leftover food, so you don't keep picking.

Place your napkin over your plate, to signal you're done.

Just sit and breathe, and notice any feelings that come up.



Following your meal with gentle activity helps you sense how the portion you ate is sitting with you.





TAKE NOTES ABOUT WHAT YOU ATE AND WHAT IT FELT LIKE.

If you overdid it, no sweat. Now you have some data. Same goes for underdoing it: the worst thing that can happen is that you get hungry a little earlier than usual before your next meal.



To track this information, use our How Food Feels Journal: https://www.precisionnutrition.com/how-food-feels-journal



REPEAT THESE STEPS AT AS MANY MEALS AS POSSIBLE FOR 2 WEEKS.

Over time, you'll gather useful information about your body and how foods make you feel.

Notice any patterns.

ASK YOURSELF: "HOW'S THAT WORKING?"

Does your body look or feel any different? What about how your clothes fit?

Are you getting more or less comfortable with different sensations in your body?

Are your eating habits more aligned with your goals?

Do particular foods help you feel satisfied?

Do some foods seem to make you "lose control"?

Any changes to your digestion?

If you're getting the results you want, keep going. If not, scale back portions a little more, or a little less, depending on your goals and comfort level.



Do you derive more or less

pleasure from food?

Is your mood or energy

better, worse, or the same?